The PILCHUCKER

Newsletter for Pilchuck Camera Club – Everett Washington

All images in the newsletter are property of the photographer and all rights are reserved.



Cover Image: Splash – Doug McCartney

Table of Contents

The Pilchuck Camera Club Newsletter	3
Pilchuck Camera Club Meeting Minutes	5
Cover Image	6
Focus Stacking Photos	7
Monthly Challenge Competition	10
Regular Competition Winners	11
First Place	11
Second Place	
Honorable Mention	13
All Photos	15
Regular Competition Results	19
2019 – 2020 PSA Projected Image Division Round 1 Group B Results	20
Pilchuck Camera Club Membership List 2020	21

The Pilchuck Camera Club Newsletter

Serving members from the Puget Sound Area of Washington State



The Pilchuck Camera Club was organized June 12, 1964 and is a member of the Photographic Society of America (PSA) and the Northwest Council of Camera Clubs (NWCCC). Membership is open to any-one interested in color or monochromatic digital photography. Club meetings are held at 7:00 p.m. on the second Thursday of each month in the Baker Heights Social Hall, 1401 Poplar Street, Everett, WA.

Pilchuck Camera Club Web Page: http://www.pilchuckcameraclub.com

Members of:



Northwest Council of Camera Clubs (NWCCC) http://www.nwcamer aclubs.org



Photographic Society of America (PSA) Web

Page: http://www.psa-photo.org

2020 Officers	COMING EVENTS
President – Tracy Carson	February 13, 2020
Vice Presidents – Donna Branscome	Monthly Club Meeting: 7 pm at the Baker Heights Social Hall
Treasurer - Paula Kelley	1401 Poplar Everett Washington
Secretary – Sonya Lang	By EOD February 11, 2020 3 Regular Competition Images
Standing Committee Chairpersons Membership: Social - Renata Kleinert Sunshine: Sonia Rahm Club Competition: Bill Schwarz PSA Club Representative: Sonya Lang NWCCC Delegate: Renata Kleinert Field Trips: Open Point Records: Bill Schwarz Historian: Open Pilchucker Editor: Bill Schwarz Web Master: Steve Lightle	3 Challenge Images (Love) 3 PSA – Nature To: pilchuckcameraclub@gmail.com Dimension requirements for regular and challenge submitted images: No larger than 1920 pixels wide or 1080 pixels tall. "My Picture – My Name.jpg" Separate email for each category (please) and the topic in the subject
	Refreshments: Jerry
	Program: TBD

Pilchuck Camera Club Meeting Minutes

Meeting minutes of Pilchuck Camera Club Thursday, January 9, 2020.

President Tracy Carson called meeting to order at 7:08 pm.

Welcome members, no guests or new members tonight.

Minutes of the December 2019 meeting accepted as written and published

Treasurer – Sherrie Tallman-NA still working on transferring names on the account. Club dues are due tonight to Sherrie.

VP- Donna Branscome gave out last month placing image certificates.

Programs- Donna reported that **Doug Goodman is doing a presentation on Focus Stacking** tonight. Tracy asked the club what they would like to see for programs/etc. this year. Club share a lot of great ideas. The board will be meeting to plan the year. Date/Time of board meeting to be sent as soon as we have a date/time to share.

Program suggestions to consider- Photo books, scanning/printing from negatives, basic camera how-to (bring in your cameras and learn about settings together), water drops/refractions workshop, guest speakers, etc. If you have something you would like to present contact Donna B.

Social- Renata send the sign up book around for the new year. Please sign up for a month.

PSA- Sonya Lang brought current PSA magazines to take. Please sign the PSA permission form. If your images are chose for an award they PSA cannot display it on the website without your permission on file.

Sunshine- Sonia reports that she is doing well and thank you for the card.

NWCCC- Renata reports that she is not sure when the next meeting is but always open to anyone who would like to attend.

Field Trips- Sonya reports nothing planned at this time. Anyone wishing to plan one can do that. Or watch the Facebook site for last minute outings that may come up.

Judges-Sonya, Doug M. and Renata

Image Registration – Bill S. Reports 26 regular, 13 Challenge, 14 PSA Travel

Image projection/tech Bill and Steve

Old business- NA

New business- Sonya will send new board member contact information to NWCCC.

Meeting adjourned 7:30 pm

Respectfully submitted,

Sonya, Secretary

Cover Image

Title: Splash

By: Doug McCartney

It was taken at Roserio Beach near Deception Pass. The wind was kicking like crazy! It's the perfect time to shoot the waves.

Focal Length: 24mm Aperture: f/16 Shutter Speed: 1/60s Exposure Mode: Manual ISO Sensitivity: ISO 100



Focus Stacking Photos

The number of photos you take in a series for focus bracketing depends on your subject and how shallow your depth of field is. Three images are usually enough for landscapes, but macro images could easily require several more.

It varies with each photo, depending on the depth in the image and how much you want in focus.

You can use as many as you like for more complex focus bracketing, just remember that the more photos in your series, the more you'll need to combine when focus stacking on the computer. This will make the process longer for shooting and editing and will of course impact on the size (in memory) of your photo.

Some cameras have automatic focus bracketing in-camera

Nikon has another name for it – focus shift – but it is the same thing and it is a feature of the D850. The Nikon mirrorless range also has focus bracketing in-camera.

The Canon EOS RP offers focus bracketing, which you then composite manually (i.e. focus stack) in Photoshop. Likewise for Sony

Some cameras do the entire focus stacking process in-camera

The Olympus OM-D E-M1 Mark II, for example, has focus stacking in camera. This means it will automatically focus bracket, capture and composite all the images in-camera.

Tips for focus bracketing if your camera doesn't have in-camera focus stacking

Put your camera on a tripod

Attach a shutter release cable, or set your self timer to the minimum time

Frame the scene

Meter the scene and set the exposure

Select manual mode – so that you can set the exposure once and not risk it changing part way through

Use manual focus and move the focus ring in small increments

(Live view can be helpful for checking focus)

Focus on the closest point in the scene

Take a photo

Turn the focus ring slightly to focus on the next focal plane

Take a photo

Keep going until you've worked through all the focal planes in the scene that you want sharp (it doesn't have to go all the way to the background if you don't want)

What software options are there for focus stacking?

Page | 7

Now that you've got your series of photos, the next step is to combine the photos into one photo on the computer. This is the focus stacking part of the process.

You don't have to have Photoshop to do this. There are a number of software options available, including free ones. For example:

CombineZP - free

Picolay - free

Canon software - Digital Photo Professional

Nikon software - Nikon NX-D

Paid options all have free trials, such as:

Helicon Focus – Focus Lite \$30 a year or \$115 for a lifetime license

Zerene Stacker - lifetime personal licence is \$89

Affinity Photo - £48.99

Photoshop – part of the Adobe Creative Cloud subscription from \$10.00 per month

The following images are from the presentation.

Notes from Doug:

- I think I used 35 images in this stack (for the toothbrush).
- Focal length of the lens was 105 (never use a wide angle lens for macro)
- Extension tubes were used (I did not use a dedicated macro lens)





Monthly Challenge Competition

Subject: Triangle

Winner: Sonya Lang

Title: Grey Wolf



Gray Wolf-Sonya Lang

Regular Competition Winners

First Place




Gray Wolf-Sonya Lang

Second Place



Monument Valley - Bill Schwarz



Great Wheel Reflection 1 - Steve Lightle

Honorable Mention



Monterey Monarch - Ron Raport



Seattle Water Front - Renata Kleinert



Morning Sea-Doug McCartney

All Photos



Great Wheel Reflection 1 - Steve Ligh



Seattle Great Wheel-Donna Bransco



Pier 57 Wheel-Donna Branscome



Water and the Wheel-Sonya Lang



Great Wheel Reflection 2 - Steve Ligh



Water Abstract-Sonya Lang



Misty River-Doug McCartney



Happy New Year 2020 - Renata Klein



Splash-Doug McCartney



A7305982 - Doug Goodman



Morning Sea-Doug McCartney



A7306122 - Doug Goodman




Monument Valley - Bill Schwarz



Thistle - Bill Schwarz



Wire Pass - Bill Schwarz



Arches Spire - Steve Lightle



WallaWalla - Ron Raport



Flying Over The Tetons-Donna Branscome



Monterey Monarch - Ron Raport



Mt. Shuksan Alpenglow - Sherrie Tallman



Moonbeam Painting Frozen Picture Lake - Sherrie Tallman



Moonstar at Mt. Shuksan - Sherrie Tallman



Carousel - Renata Kleinert



Seattle Water Front - Renata Kleinert



A7306282 - Doug Goodman



Gray Wolf-Sonya Lang

Regular Competition Results

Title	Maker	Score	Honor
A7305982	Doug Goodman	22	
Arches Spire	Steve Lightle	22	
Carousel	Renata Kleinert	21	
Flying Over The Tetons	Donna Branscome	20	
Gray Wolf	Sonya Lang	26	1st
Misty River	Doug McCartney	21	
Monterey Monarch	Ron Raport	24	НМ
Monument Valley	Bill Schwarz	25	2nd
Moonbeam Painting Frozen Picture Lake	Sherrie Tallman	22	
A7306122	Doug Goodman	20	
Great Wheel Reflection 1	Steve Lightle	25	2nd
Happy New Year 2020	Renata Kleinert	23	
Moonstar at Mt. Shuksan	Sherrie Tallman	20	
Morning Sea	Doug McCartney	24	НМ
Pier 57 Wheel	Donna Branscome	18	
Thistle	Bill Schwarz	20	
WallaWalla	Ron Raport	20	
Water Abstract	Sonya Lang	23	
A7306282	Doug Goodman	23	
Great Wheel Reflection 2	Steve Lightle	23	
Mt. Shuksan Alpenglow	Sherrie Tallman	22	
Seattle Great Wheel	Donna Branscome	19	
Seattle Water Front	Renata Kleinert	24	НМ
Splash	Doug McCartney	21	
Water and the Wheel	Sonya Lang	23	
Wire Pass	Bill Schwarz	23	

2019 - 2020 PSA Projected Image Division Round 1 Group B Results

November 2019



"Light Trails & Shasta" © Sherrie Tallman

9 PSA Pts



"Melancholy Bride" © Juan Stout

9 PSA Pts



"Osprey Caught A Fish" © Renata Kleinert


12 PSA Pts





"Sparklers"
© Ron Raport

8 PSA Pts



"The Bonn Minster" © Del Deierling

9 PSA Pts



"Wake Board"

© Bill Schwarz

11 PSA Pts

Pilchuck Camera Club Membership List 2020

Surname	Name	Email	Phone
Bailly	Paula	pkscrafty4u@juno.com	425-322-4911
Basinger	Jim	jbasingerokie@comcast.net	360-658-8938
Birnbaum	Bob	b_birnbaum@hotmail.com	206-579-7632
Branscome	Donna	dblifeisgood@aol.com	360-435-2515
Carson	Tracy	t.carson1@yahoo.com	425-343-3164
Davis	Linda	Idavis7734@comcast.net	360-658-8938
Deierling	Renee	rdeierling@gmail.com	206-818-4623
Deierling	Dell	delldeierling@hotmail.com	360-391-6544
Dewey	Bill	retief@deweydrive.com	206-818-4623
Ely	Sharon	sharely@msn.com	253-952-8321
Garrison	Patricia	caker72@frontier.com	916-215-6550
Garton	Tim	thgarton@gmail.com	425-212-7782
Goodman	Doug	goodman.douglas@gmail.com	425-914-0197
Harding	Paul	epjeharding@aol.com	425-337-1320
Hartley	Michelle	danger_72@hotmail.com	425-328-9079
Kelley	Paula	paulakc3@gmail.com	425-244-2074
Kleinert	Renata	photosbyrenata@frontier.com	425-355-7758
Lang	Sonya	sonyalang@hotmail.com	425-773-9680
Lightle	Steve	lightle@comcast.net	425-330-8623

Mc Alpine	John	jkmca@frontier.com	425-308-0284
Doug	McCartney	blue76glide@yahoo.com	425-334-2088
Patrick	Robert	rpatrick831@gmail.com	206-450-0620
Priebe	Paul	paulpriebe@msn.com	424-501-4201
Racz	Johnathon	jonracz@hotmail.com	425-346-1983
Racz	Rob	robracz@icloud.com	425-345-7229
Rahm	Jim	jim@@rahm.org	206-799-9341
Rahm	Sonia	sonia@rahm.org	206-799-9121
Raport	Ron	raport@frontier.com	425-466-1863
Schwarz	Bill	bill@bjschwarz.com	425-422-6367
Siefke	Kevin	ksiefke@comcast.net	425-218-7408
Sigel	Alan	alan.sigel@gmail.com	828-620-5511
Smith	J Donovan JD	info@jdonovansmith.com	206-551-7685
Sorensen	Jerry	sorensenjerry@yahoo.com	425-238-4595
Stout	Juan	jrstout55@gmail.com	360-951-9621
Tallman	Sherrie	sherrietallman@comcast.net	425-232-2162
Taylor	Dolores	dolokitty@yahoo.com	425-308-7254
Terra	Stephen	snterra@comcast.net	425-334-8093